

ALL ELECTRIC EXAMINATION COUCH

The couches are fitted with 100mm castors, fully braked that enables transportation where necessary. Twin support frame design enables excellent stability and weight distribution.

Unique base design gives clear access for patient lifters and over bed tables.

GENEROUS LOW HEIGHT

Allows for easy ingress by patients and the couch can be effortlessly raised to a comfortable height for the care giver.

✓ ALL ELECTRIC OPERATION

The all electric operation not only provides ease of use, but is ergonomic and OH&S friendly.

2 AND 3 SECTION MODELS

Ideal for general examination, assessments and clinical treatment.





Acero All Electric Examination Couch

Acero examination couches offer a very cost effective solution to any consultation facility. The all electric operation not only provides ease of use, but is ergonomic and OH&S friendly. The couches are fitted with 100mm castors, fully braked which enables transportation where necessary. Twin support frame design enables excellent stability and weight distribution. Unique base design gives clear access for patient lifters and over bed tables.

2 Section

\$1,849

AX4600

- · Electric operated variable height
- Electric operated head section
- · Padded, upholstered top, with face cut out
- 100mm castors; fully lockable
- Safe working load: 200kg
- Height Range: 490 900mm
- Head Section: 595mm, Positive tilt to 85°
- Foot Section: 1300mm
- Size: 1900mmL x 700mmW
- · 3 year warranty

Optional:

- Foot Control
- · Side Rails







\$1.953

AX4610

- Electric operated variable height
- · Electric operated head section
- · Electric operated foot section
- · Padded, upholstered top, with face cut or
- 100mm castors; fully lockable
- Safe working load 200kg
- Height Range: 490 900mm
- Head Section: 595mm, Positive tilt to 85
- Foot Section: 720mmMid Section: 530mm
- Size: 1900mmL x 700mmW
- · 3 year warranty

Optional:

- Foot Control
- Side Rails

AX5570	Pair of Side Rails	\$319
AX3021	Foot control for Acero 2 Section	\$170.33
AX3017	Foot Control for Acero 3 Section	\$236











Couch - 3 Section

- · Electric Hi Lo operation by foot switch
- Sleek design with rounded frame legs for safety
- Minimum height to maximum height in 30 second
- Adjustable head section featuring single gas strut, angle adjustable from -45° to +40°
- Adjustable backrest featuring double gas struts, angle adjustable from +0° to +90°
- · Head section has face hole and plug
- Adjustable feet for uneven surfaces
- · 75mm castors for safety and mobility
- · Retractable dual locking castors on all 4 corners
- Ti Motion motor
- · Colour: Navy Blue. Also available in Black or Grey
- Certification: CE, FDA, ISO9001-2008, ISO13485-2016
- Upholstery: Heavy duty PVC vinyl that is fire, stain, mildew, oil, water and wear resistant.

Specifications:

Lengui	
Total	195cm
Head Section	40cm
Middle Section	54cm
Leg Section	93cm
Width 71cm	
Height Adjustable	47.5 - 93cm
Loading Weight	225kg
Padding thickness	5cm
Foam Density	36gsm

	Each	3+
ET33NB	\$1,418	\$1,317









3 Section Variable Height Examination Couch

The Medical 3 Section has an adjustable back rest, with the added versatility of a gas strut operated foot section. This allows more versatility to the clinician. Standard width is 70cm, and this model comes with no recess.

Specifications	
Colour	Balmain Blue
Min/Max Height	46cm/91cm
Cushion Width	70cm
Head/Mid/Leg Section	68.5cm/56.5cm/68cm
Total Length	195.5cm
Head Tilt Angle/Leg Tilt Angle	-35 to 87°
Lift Mechanism	Electric
Safe Working Load	225kg
5 Year Frame warranty	
3 Year Electronic warranty	



Paper Towel Holder

AC-025

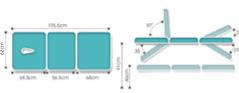


Preston 3 Section Couch

- 3 Section Variable Height Examination Couch
- Equipped with one motorised actuator for high/low adjustment
- · Individual "levelling foot" on all four corners
- · Four retractable heavy duty castors
- · Twin gas struts for solid head section support
- Classic dual lift construction through all ranges of height adjustment
- 62cm wide
- · Blue only
- 225 kg SWL

\$1,495
ACPRESTON

Freight charges will apply





Regal Bariatric 3 Section Couch

3 Section Variable Height Examination Couch

An excellent solution for supporting bariatric patients in both sitting and lying positions, a must for all Hospital Departments, Health Centres and Care Centres.

- · Full electric operation
- Foot switch controls with up and down functions
- · Hand switch controls with back and leg functions
- 320 kg SWL

\$2,595

∆C-004





Seers Bariatric Couches

These products meet the increasing requirements for providing examination couches with the capability of supporting extremely heavy patients. All these models have a safe working load and lifting capacity, from minimum height of 325kg.

Bariatric Model Specifications

- · 325kgs SWL (from minimum height)
- Adjustable angle electric backrest from horizontal to +80° positive on all models
- Electric height elevation from 43-97cm and 45-98cm on large wheel model
- · Clearance beneath frame for mobile hoist
- · Hand switch fitted as standard on all models
- · 3 year warranty



Bariatric 3 Section - 850mm wide

Freight charges will apply

Seers Couch Range

Gynaecology Couch

Designed for general gynaecology procedures featuring a fully electric height adjustment. This unit features a crescent shaped seat design and are supplied with fully adjustable leg supports, paper towel holder and tray.

- 240kg SWL
- Back rest adjustable from horizontal to 80 degrees
- · Crescent shaped seat design
- · Fully adjustable leg supports
- Side support loops
- · Tray & paper towel holder
- Height range 50-102cm
- · Compact frame design with retractable wheels
- · Adjustable foot for stability on uneven surfaces
- 3 year warranty
- Optional Seat Extension: AX6043

Multi Couch

Featuring an adjustable angle back rest and with patient arm rests and dual adjustable leg rests. This unit is suitable for a wide range of seated examination procedures such as podiatry, leg ulcer clinics and orthopaedic casting rooms. Ideal for GP surgeries and Health centres.

- 240kg SWL
- Back rest adjustable from horizontal to 80 degrees electric operation
- Adjustable angle leg rests are adjustable from horizontal to -90 degrees and incorporate anti-trap design gas struts
- The fold down armrests have angular adjustment
- · Paper towel holder
- Height range 50-105cm electric operation
- · Compact frame design with retractable wheels
- · Adjustable foot for stability on uneven surfaces
- 3 year warranty



Phone: 1300 557 651 Fax: 1300 557 631 Email: sales@vitalmed.com.au www.vitalmedicalsupplies.com.au





Gynaecology Table

With Leg Extensions (Stirrups) and Foot Pads

- · Operation by dual foot switch.
- · Electric Hi Lo with the other motor for adjustable seat angle
- · Sleek design with rounded frame legs for safety
- Minimum height to maximum height in 30 seconds
- · Leg plug for examination
- · Gas struts control the back section
- Adjustable angle backrest from horizontal to +80 degrees
- Adjustable angle seat from horizontal to +30 degrees
- Excellent height range of 60cm 100cm
- · Standard width of 52cm
- Fitted with stainless debris tray
- 7.5cm castors for safety and mobility
- · Retractable wheel system for ease of mobility
- T Motion motor
- 250 kg SWL



Podiatry Multipurpose Chair

- · Electric Hi Lo operation by foot switches
- · Sleek design with rounded frame legs for safety
- · Minimum height 55cm to maximum height 90cm in 30 seconds
- Dual motors: Electric Hi Lo. 2. Electric mid-section
- Adjustable backrest featuring double gas struts, angle adjustable from 0o to +60o
- Adjustable seat section featuring one motor, angle adjustable from 0o to +20o.
- · Adjustable foot section featuring single gas strut
- · Double removable arm supports
- Able to lift up to 250kgs working weight from its lowest height.
- Retractable castors 7.5cm for excellent mobility and safety.
- Table goes horizontal for people recovery in emergency situations.

\$2,516

PMPCNI

Freight charges will apply









- · Electric Hi Lo operation by foot switch
- Sleek design with rounded frame legs for safety
- Minimum height 50cm to maximum height 90cm in 30 seconds
- Adjustable head section with manual operation, angle from +45° to -45°
- Arm rest and cradle
- · Adjustable foot for uneven surfaces
- 5cm castors for safety and mobility
- Retractable locking castors
- T Motion motor
- Padding thickness 5cm
- Foam Density: 36g/m2
- 250 kg SWL

\$1,516

PMCMNE



Furniture - Examination Couches



Examination Couches

Standard

- 1810L x 600W x 820H cm
- · Adjustable head section
- · Detachable legs
- · Powder coated frame
- · Heavy-duty vinyl upholstery
- · Comes flat packed
- 125 kg SWL

\$375

AX357G

Heavy Duty

- · Designed for greater weight capacity 250kg SWL
- · Wider patient surface
- · Comfortable thick padded upholstery
- 1810L x 750W x 820H mm
- · Dual strut back rest system
- Powder coated fully welded metal frame
- · Dark grey upholstered top
- Optional modular drawer system available (see below)

\$659

AXEXAM0385

Optional modular drawer system

AXEXAM0382

Freight charges will apply



Free Standing Couch

No face hole

- · Fixed height 82cm
- · New easy lift and lock mechanism for easy assembly
- · Lift up back section for assessment
- · Comes flat packed
- Total Length: 195cm
- Width: 71cm
- · Height: 82cm
- Loading weight: 280Kgs
- · Black and Navy Blue also available

\$409

PMFSGR



Furniture - Couches / Blood Collection



Blood Collection Chair


This comfortable chair is widely used in pathology centres and may be used in a variety of other applications such as minor procedures and general examinations.



Blood Collection Chair

With Foldable Foot Rest

- Comfortable, soft and supportive high density foam
- Seat width 55cm
- · Width including arm rests 91.5cm
- Arm rests width 18.5cm
- Length 65cm
- · Length including foot rests 84cm
- Foldable foot rest
- Weight capacity 175kg
- Black and Navy Blue available



\$548

PMBCC

Freight charges will apply

Portable Massage Table

• Aluminum frame and legs

Freight charges will apply

- · Manufactured without electric welding to join the aluminum
- · Comes with head extension and arm rests
- · Auto lock cabling system
- · Rounded corners and deluxe no voice handle
- · Luxurious deluxe PU vinyl
- Multi density 6cmcm foam
- · Comes complete with bonus carry bag

Dimensions			
Open size 185 x 70 x (63-84)cr			
Folded size	93 x 71 x 22cm		
Carton size	95 x 72 x 23cm		
Loading weight			
Working weight	220Kgs		
Static weight	750Kgs		
Net	16.5Kgs		
Gross 18Kgs			



\$361



Furniture - Trolleys



Spectra Mobile Storage Carts



The Spectra range is a cart system that combines mobility and drawer flexibility into a lightweight colour coded package which has applications throughout all healthcare environments.

The unique drawer system is based on removable 60 x 40 tray systems that offer different depths and the option of integrated drawer dividers. This allows flexibility with the carts applications, particularly in the ability to restock the carts with transfer tray systems.

The carts shelves are one piece moulded polymer which are easy to clean and eliminate infection control issues due to the rounded internal mould design, whilst integrating a raised lip 3 side to prevent items falling off.

The Spectra range offers unlimited drawer configurations and a range of colourful drawer fronts.

Multi Drawer Trolley

700 x 500 x 1000 mm AX-M0605 - 1 x 50mm deep tray AX-M0601 - 2 x 100mm deep trays AX-M0602 - 2 x 200mm deep travs

Interlocking dividers optional Work surface area 620 x 460mm 125mm castors

2 Drawer Trolley

700 x 500 x 1000mm AX-M0601 - 2 x 100mm deep trays Interlocking dividers optional

Work surface area 620 x 460mm 125mm castors

1 Drawer Trolley

700 x 500 x 1000mm AX-M0601 - 1 x 100mm deep tray Interlocking dividers optional

Work surface area 620 x 460mm 125mm castors

2 Shelf Trolley

700 x 500 x 1000mm Work surface area 620 x 460mm 125mm castors



9		
AXH0030R	Red	¢4 00E
AXH0030B	Blue	\$1,995



6	5	
AXH0020R	Red	¢1 150
AXH0020B	Blue	\$1,150



AXH0010R	Red	¢705
AXH0010B	Blue	\$795



AXH0001	\$519
Freight charges wil	I apply

Spectra Mobile Storage Cart Trays

*Purchased separately. Call us to order



100mm deep tray*

Interlocking divider 600mm Interlocking divider 400mm



200mm deep tray

Interlocking divider 600mm Interlocking divider 400mm



Treatment Trolleys All models supplied with a basket, waste bin and a push handle

Freight charges will apply

1 Drawer + Accessories



650 x 480 x 900mm

2 Drawer + Accessories



650 x 480 x 900mm

3 Drawer + Accessories



650 x 480 x 900mm





Instrument Trolleys

Paragon Care instrument trolley design methods are class leaders in providing high quality carts for the surgical, clinical and consulting environments.



- · Stainless steel construction
- · Safety folds to all edges
- · Reinforced shelves
- 75mm castors
- · Stainless steel drawers
- Full extension precision bearings drawer runners





- · Powdered coated frame
- Stainless steel shelves and drawer fronts
- 50mm castors





- Powder coated frame and shelves
- Safety folds to all edges
- · Reinforced shelves
- 75mm castors



Furniture - Trolleys

















































Freight charges will apply

Furniture - Trolleys









Emergency Trolley

- · Defibrillator shelf
- · Extension table
- 304 Stainless steel IV pole
- · Cardiac CPR board
- Waste bin

axishealth

- · External power holder & plug board
- · Oxygen tank holder
- · 304 Stainless steel wire basket
- · Central or seals lock
- · Castors with brakes
- Non slip mat
- · Luxurious push handle
- · Soft closing drawers
- Dimensions: 650 x 480 x 980mm
- Drawer Sizes: 3 x 110mm, 1 x 135mm, 1 x 195mm
- G.W 55kg

INCLUDED

· Central locking system through side key



10% GST will apply to all items unless they are marked GST Free



Chrome Wire Shelving



Flexible shelving system with the ability to add or reduce the amount of shelves required.

- · All shelves can be adjustable and positioned to suit storage requirements
- High quality chrome plated finish
- · Adjustable foot for uneven surfaces
- · Flat packed and easy to assemble
- · Standard size 1524x533x1750mm
- · Many other sizes available



Freight charges will apply

Trolley with Wire Baskets



A versatile solution for mobile storage. This unit comes standard with a solid stainless steel top, baskets are completely supported with high quality full extension drawer runners.

- Size 610x460x1020mm high
- 4x100mm deep baskets
- 1x200mm baskets
- · Different basket configurations are available

\$1,150

Freight charges will apply



Chrome Wire Trolley



- Size 460 x 760 x 1020mm high
- Chrome plated shelves
- Shelves adjustable if required
- 125mm castors and corner buffers
- · Built in push handles

Freight charges will apply





This basket is designed to replace the plastic tray system to eliminate dust collecting on the base of the unit.

- · Close mesh design allows storage of small items
- · Light weight robust design
- · Replaces plastic tray system

AXWB134	105 x 125 x 85mm	\$14	
AXWB132	105 x 190 x 85mm	\$20.10	
AXWB122	415 x 350 x 200mm	\$44.90	
Metal Wall Panels			
AXWP460M	460 x 460mm	\$70.23	

460 x 900mm



\$151.43



AXWP900M





Freight charges will apply

axishealth

Tilt Bins

- Clear removable bins keep your supplies visible.
- The bins tilt out effortlessly
- · Mounting hardware and labels included
- Mix and match sizes for your own requirements



AXH20303	3 Bin Unit	60W x 24H x 20D cm	\$145
AX20403	4 Bin Unit	60W x 21H x 17D cm	\$130
AX20503	5 Bin Unit	60W x 16.5H x 13.5D cm	\$95
AX20603	6 Bin Unit	60W x 11.5H x 9.5D cm	\$54

Furniture - Trolleys and Step Stools



axishealth

Single Linen Skip

- Frame designed to support bag
- · Easy removal of bag
- Sturdy frame construction
- Heavy duty 75mm castors

54W x 38W x 85H cm

\$245

4X286

Freight charges will apply



Single Linen Skip with Foot Operated Lid

- Frame designed to support bag
- · Easy removal of bag
- Sturdy frame construction
- Heavy duty 75mm castors
- Foot operated polymer lid

54W x 38W x 85H cm

\$309

AX29⁻

Freight charges will apply



Polymer All Purpose Carts

The polymer cart range is ergonomically designed and has numerous applications. Constructed of reinforced nylon fibres, the carts have a 250kg load capacity and will withstand the harshest working conditions. They are also an excellent cart for conveying lightweight items with little effort.

AXH0801	2 tier small	85L x 48W x 95H cm	\$229
AXH0802	2 tier large	10L x 52W x 95H cm	\$379
AXH0803	3 tier small	85L x 48W x 102H cm	\$295
AXH0804	3 tier large	110L x 52W x 102H cm	\$495



Step Up Stools axishealth **Powder Coated** Single · Powder coated frame AX375G 42L x 30W x 20H cm \$95 · Non-slip step surface Single with Handle **AXH0378** With Handle 42L x 30W x 20H cm \$209 Double 541 x 43W cm AX393G \$165 Step Height 20cm and 40cm Double with Hand Rail AXH0402L (Left) With Hand Rail 50L x 45W cm 120H cm \$295 Step Height 20cm and 40cm AXH0402R (Right) Freight charges will apply Hand rail option left or right

Step Up Stools Stainless Steel

- · Stainless steel frame
- · Aluminium tread plate step surfaces

Single				
AX387	Model 1060 Chrome	40L x 30W x 20H cm	\$175	
AX390	Model 1061 Powdercoated	70L x 30W x 20H cm	\$205	
Double				
AX405	Model 1062 Chrome	57L x 40W cm Step Height 19cm and 37cm	\$219	





axishealth

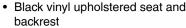


- Height Range 530-730mm
- · Black vinyl upholstered seat
- · Five star base
- 50mm twin castors
- Hand operated height adjustment



axishealth

Theatre Stool with backrest



· Backrest with lumbar adjustment

Five star base

• 50mm twin castors

· Hand Operated height adjustment



axishealth

\$195

AX262

Freight charges will apply

Surgeon Stool Foot Operated



- · Heavy duty weighted base for stability
- Enclosed base cover for infection control
- Easy to use and hands free. Height adjustment via foot control
- Height range 530 710mm
- Black vinyl upholstered seat
- 75mm heavy duty castors



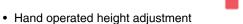
\$1,095

AX267

Freight charges will apply

Saddle Stool

Freight charges will apply



Height adjustable

• 530mm-730mm

· Five castor polished base

• 50mm castors



\$395

AXH0271

Freight charges will apply

Round Black Stool



• Cushion diameter: 35cm

• Foam thickness: 6cm



\$120^{.22}

PMRSBL

Freight charges will apply

Gas Lift Saddle Stool

· Adjustable height: 49cm-63cm

• Cushion diameter: 35cm

• Foam thickness: 6cm



\$173^{.8}

PMSSBI



Furniture - Curtains & Screens





RTS Swivelling Telescopic Arm



You won't trip over anything hanging on the wall. This is the best reason for the use of telescopic arms, the screening system which is only there when it is needed. Following use of the screen, simply push together and turn toward the wall. Your room is then restored to its usual appearance.

The RTS Telescopic Arm comes in 3 different lengths and 3 great colours. Please indicate your preffered colour when ordering.

RTS 1.2 Telescopic arm				
AXHRTS12	55-120cm	\$404		
Curtains				
AXHTCS123W	White 140W x 175L cm	\$149.25		
AXHTCS123B	Blue 140W x 175L cm	\$149.25		

RTS 2.1 Telescopic arm				
AXHRTS21	85-210 cm	\$468		
Curtains				
AXHTCS213W	White 230W x 175L cm	\$167.03		
AXHTCS213B	Blue 230W x 175L cm	φ107.U3		

RTS 1.5 Telescopic arm				
AXHRTS15	65-150 cm	\$457		
Curtains				
AXHTCS153W	White 170W x 175L cm	\$160.04		
AXHTCS153B	Blue 170W x 175L cm	\$100.04		



Freight charges will apply

Ropimex is a versatile system. A number of combinations can be made. Above we have listed the most common combinations. Curtains are also available in 120cm and 140cm length. More colours are available but prices could differ. Delivery will be approx 4 weeks for items listed above. Different colours etc. will take 6-8 weeks. If you wish to have a different configuration, please do not hesitate to ask.



RLP Lightweight folding screen



Ropimex® lightweight folding screens convince by their ease of handling. With the 360° hinges, every panel may be moved into the desired position

AXHRLP2	2 Section	101W x 165H	\$614
AXHRLP3	3 Section	156W x 165H	\$828
AXHRLP4	4 Section	204W x 165H	\$1,070
AXHRLP5	5 Section	259W x 165H	\$1,285

Freight charges will apply

Screen Colour

Please indicate your preferred colour when ordering.

Screen Material

Staph Chek® fabric. The material is antibacterial, flame resistant, self-extinguishing, antistatic, dirt-resistant and long lasting. It does not need to be washed. Marks are simply wiped off with sponge and cleaning agents.



Furniture - Curtains & Screens



axishealth

L&N Interiors



Privacy Screens

Powder coated frame, 50mm castors and includes curtains.



Freight charges will apply

Cubicle Curtains & Tracks

- Supply only
- · Easy to install
- · Fittings included
- Fire retardant fabric certified to meet Australian standards
- · 100% polyester

Curtain Tracks			
LNH600SJ	J Satin Silver	2400x1500mm	\$320
LNH600SL	L Satin Silver	2400x1500mm	\$320
LNH600SS	Straight Satin Silver	3800mm	\$275
Curtains			
LNGMS8S	Curtain For 4M Track Snow (Off White)		\$395
LNGMBB6	Curtain For 4M Track Bluestone		\$395
LNGML29	Curtain For 4M Track Lichen		\$395



Exam Couch Straight Straight

Exam

PLAN VIEW



Opening an account with us is easy.

Call 1300 557 651 and speak to one of our Customer Service team members. Alternatively you can open an account online at www.vitalmedicalsupplies.com.au/register

Furniture - Mayo Tables



Mayo Instrument Table

- 304 Stainless Steel Construction
- Telescopic height from 78 120cm
- 75mm smooth castors with locking front wheels
- Removable tray 60 x 40









Furniture - I.V. Stands & Mobile Bases















Furniture - Play Panels



The Play Panel

Features:

- Play panels are designed for durable use so they are safe, durable and easy to maintain
- Conform to Australian Standards (AS/NZ ISO:8124)
- · Wall mounted so they don't take up valuable floor space
- Ensure there is no ongoing cost of replacing broken or stolen toys
- Can be wiped regularly with antibacterial wipes to help prevent cross-infection
- · Leave no messy toys for staff to continually tidy
- · Do not create a tripping or choking hazard
- Are the preferred play option for many Australian hospitals including Royal Children's Melbourne, Mater Brisbane, Sydney Children's, Royal North Shore, Children's Hospital at Westmead and over 500 medical practices.

Wall Mounted			
CHWUR	Red		
CHWUB	Blue	¢405	
CFS100Y	Yellow	\$495	
CHWUP	Purple		

Please specify colours when you order

The Play Centre

- · Free-standing
- Under 1m2 floor space required
- · All attachments are included
- · Available colours: red, blue, purple or yellow



Please specify colours of all 3 panels at time of ordering

A safe, tidy, hygienic play solution for waiting rooms





Freight charges will apply







Panels come in your choice of four vibrant colours